Refinitiv Lipper Fund Awards Hong Kong 2022 - Best Fund over 10 Years -

Mutual Fund (5 Years) -Equity - Japan Outstanding Performer⁵⁾ Fund Selector Asia Awards Hong Kong 2021 - Japanese Equity - Platinum⁴⁾

Unit Trust Range

JPMorgan Japan (<mark>Yen) Fund</mark>

- The Fund invests primarily (at least 70%) in Japanese equity securities and other equity securities whose performance is linked to that of the Japanese economy. The Fund will have limited RMB denominated underlying investments.
- The Fund is therefore exposed to risks related to equity, concentration, smaller companies, currency, derivatives, class currency and currency hedged classes. For RMB hedged class, risks associated with the RMB currency and currency hedged classes risks. RMB is currently not freely convertible and RMB convertibility from offshore RMB (CNH) to onshore RMB (CNY) is a managed currency process subject to foreign exchange control policies of and restrictions imposed by the Chinese government. There can be no assurance that RMB will not be subject to devaluation at some point. The Manager may, under extreme market conditions when there is not sufficient RMB for currency conversion and with the approval of the Trustee, pay redemption monies and/or distributions in USD
- Investors may be subject to substantial losses.
- Investors should not solely rely on this document to make any investment decision.

Fund overview

Investment objective

To provide long-term capital growth through investment primarily (i.e. at least 70% of its total net asset value) in Japanese equity securities and other equity securities whose performance is linked to that of the Japanese economy.

High: YEN 70,120 (27/12/24)

Low: YEN 53,440 (05/01/24)

Expertise

Fund Manager

Nicholas Weindling, Miyako Urabe, Shoichi Mizusawa

Fund Information ((acc) - JPY)

Fund base currency Denominated currency and NAV per YEN (acc) - JPY: YEN 69,457 Total fund size (m) (acc) - HKD (hedged) : HKD 43.70 USD 410.7 **SEDOL** (acc) - USD (hedged): USD 45.94 (acc) - RMB (hedged): RMB 33.58 B426081 12 month NAV ISIN code

HK0000055670 **Bloomberg code** JFJAPNI HK Current charge

Initial: 5.0% of NAV Redemption: 0%

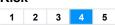
Management fee: 1.5% p.a.

Ratings

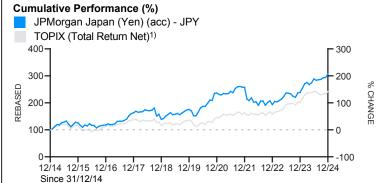
Medalist Rating Silver Analyst-Driven % Data Coverage %

Japan Large-Cap Equity Category

Risk



Performance



	1 month	1 year	3 years	5 years	launch	date
(acc) - JPY	4.3	28.4	19.0	74.5	13599.2	06/08/69
Benchmark (in YEN)1)	4.0	20.0	49.0	79.1	3678.5	
(acc) - HKD (hedged)	4.6	32.7	30.4	91.9	337.0	01/08/13
(acc) - USD (hedged)	4.6	33.3	33.2	96.2	359.4	01/08/13
(acc) - RMB (hedged)	4.5	30.7	27.3	96.0	235.8	16/03/15

Calendar Year Performance (%)

	2019	2020	2021	2022	2023	2024YTD
(acc) - JPY	27.0	34.6	8.9	-24.9	23.5	28.4
Benchmark (in YEN)1)	17.7	7.0	12.4	-2.9	27.8	20.0
(acc) - HKD (hedged)	29.5	35.0	9.0	-23.8	29.0	32.7
(acc) - USD (hedged)	30.3	34.8	9.2	-23.2	30.2	33.3
(acc) - RMB (hedged)	30.2	37.7	11.8	-23.0	26.5	30.7

1)Dividends reinvested after deduction of withholding tax. The Total Index was replaced with Net on 01.02.05 retrospectively from 01.01.73. Prior to this date, TOPIX Price (Price change only, dividends not taken into account) was used. 2)With the exception of the "Average annual return" figure, all data are calculated from the month end after inception. 3)Investments in, or exposure to, any single entity (other than Government and other public securities) cannot exceed 10% of the Fund's total net asset value. 4)Issued by Fund Selector Asia, based on volatility and consistency of performance as well as fund selector choices for the three-year period from 30.06.2017 to 30.06.2020. 5)Issued by Bloomberg Businessweek/Chinese Edition, based on performance as at 30 September 2021. 6)Issued by Refinitiv Lipper, 2022 award for the (acc) - JPY Class, reflecting performance as of 31.12.2021. Refinitiv Lipper Fund Awards, 2022 Refinitiv. All rights reserved. Used by permission and protected by the Copyright Laws of the United States. The printing, copyring, redistribution, or retransmission of this content without express written permission is prohibited. Unless stated otherwise, all information as at the last valuation date of the previous month. Source: JP. Morgan Asset Management/RIMES (NAV to NAV in denominated currency with income reinvested). Source of ratings: Morningstar, Inc., Medalist Rating - Silver awarded to (acc) - JPY Class. Valuation tase of the previous miniting source. 37 - Nongain Asset Management/Name (Vev to NeV in terminated united with miniting that the previous miniting stars, inc., we always a set with the previous miniting star and or the previous miniting star and or the star and the st not in the aforesaid currencies

The investment returns are calculated in denominated currency. For funds/classes denominated in foreign currencies, US/HK dollar-based investors are therefore exposed to fluctuations in the currency exchange rate. Investment involves risk. Past performance is not indicative of future performance. Please refer to the offering document(s) for details, including the risk factors. This document has not been reviewed by the SFC. Issued by JPMorgan Funds (Asia) Limited.

For more information, please contact your bank, financial adviser or visit am.jpmorgan.com/hk today.



Portfolio Analysis ((acc) - JPY)

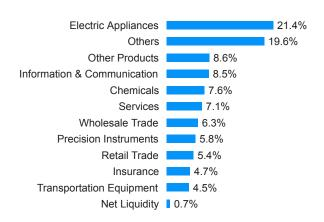
	3 years	5 years	Since Launch ²⁾
Correlation	0.85	0.80	0.83
Annualized Alpha %	-11.30	-0.17	2.82
Beta	1.34	1.02	1.07
Annualised volatility %	17.94	17.40	22.43
Sharpe ratio	0.33	0.68	-
Annualised tracking error %	10.40	10.55	12.51
Average annual return %	5.98	11.78	9.28

Holdings³⁾ (as at end November 2024)

TOP 10	Market	Sector	%
Seven & I Holdings	Japan	Retail Trade	5.8
Hitachi	Japan	Electric Appliances	5.7
Asics	Japan	Other Products	4.9
Tokio Marine Holdings	Japan	Insurance	4.7
ITOCHU	Japan	Wholesale Trade	4.5
Keyence	Japan	Electric Appliances	4.4
Advantest	Japan	Electric Appliances	4.3
Rakuten Bank	Japan	Banks	3.7
HOYA	Japan	Precision Instruments	3.6
Sony Group	Japan	Electric Appliances	3.6

Portfolio Breakdown

Sector





1)Dividends reinvested after deduction of withholding tax. The Total Index was replaced with Net on 01.02.05 retrospectively from 01.01.73. Prior to this date, TOPIX Price (Price change only, dividends not taken into account) was used. 2)With the exception of the "Average annual return" figure, all data are calculated from the month end after inception. 3)Investments in, or exposure to, any single entity (other than Government and other public securities) cannot exceed 10% of the Fund's total net asset value. 4)Issued by Fund Sustency of performance as well as fund selector choices for the three-year period from 30.06.2021 of 30.06.2020. 5)Issued by Bloomberg Businessweek/Chinese Edition, based on performance as at 30 September 2021. 6)Issued by Refinitiv Lipper, 2022 award for the (acc) - JPY Class, reflecting performance as of 31.12.2021. Refinitiv Lipper Fund Awards, 2022 Refinitiv. All rights reserved. Used by permission and protected by the Copyright Laws of the United States. The printing, copyring, redistribution, or retransmission of this content without express written permission is prohibited. Unless stated otherwise, all information as at the last valuation date of the previous month. Source: J.P. Morgan Asset Management/PillES (NAV to NAV in denominated currency with income reinvested). Source of ratings: Mormingstar, Inc., Medialist Rating - Silver awarded to (acc) - JPY Class. 2023 Morningstar, Inc. All rights reserved. The information contained herein: (1) is proprietary to Morningstar and/or its content providers; (2) may not be copied or distributed; and (3) is not warranted to be accurate, complete, or timely. Neither Morningstar nor its content providers are responsible for any damages or losses arising from any use of this information. Past performance is no guarantee of future results. Risk ratings (if any) are based on J.P. Morgan Asset Management's assessment of relative risk by asset class and historical valuatility of the fund where applicable in reviewed annually or as appropriate and

The investment returns are calculated in denominated currency. For funds/classes denominated in foreign currencies, US/HK dollar-based investors are therefore exposed to fluctuations in the currency exchange rate. Investment involves risk. Past performance is not indicative of future performance. Please refer to the offering document(s) for details, including the risk factors. This document has not been reviewed by the SFC. Issued by JPMorgan Funds (Asia) Limited. For more information, please contact your bank, financial adviser or visit am jpmorgan.com/hk today.

